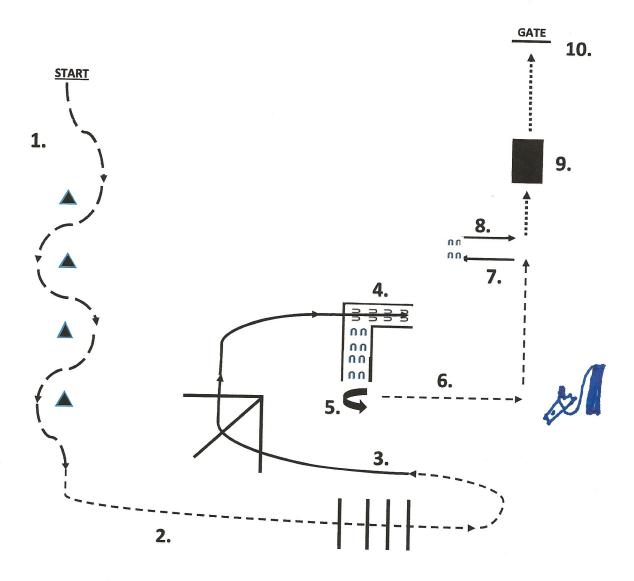
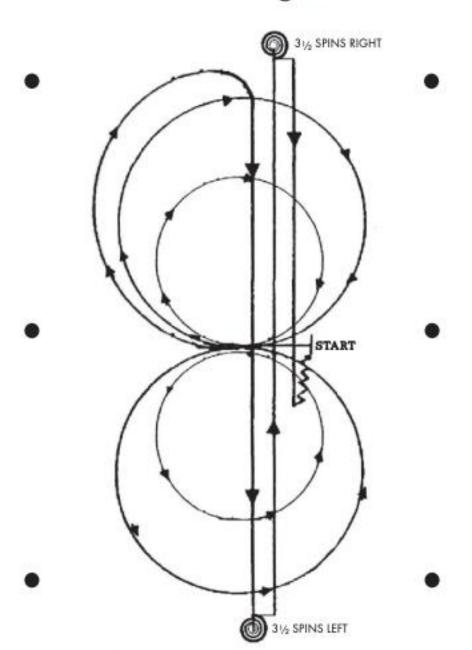
## CoWN/Adco Ranch Horse Show #2 September 16, 2023 Patterns

## CoWN/Adco Ranch Pleasure PATTERN IV

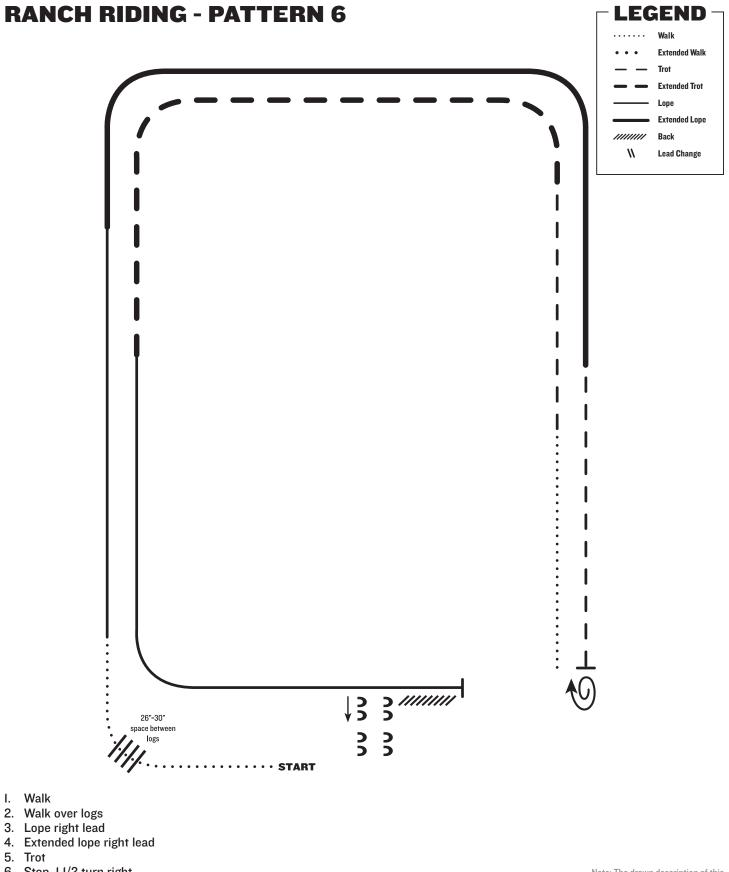
Trot - 90 feet Extended Walk - 75 feet Lope - 150 feet Extended Trot - 240 feet Stop and Reverse Lope - 150 feet Extended Lope - 200 feet Ordinary Walk - 30 feet Trot - 90 feet Stop and Back AdCo/CoWN Ranch Horse Show #2 Ranch Trail- ALL



- 1. Extended Trot through Serpentine
- 2. Trot to and over Poles
- 3. Lope to and over Pole into Chute
- 4. Back L
- 5. 3/4 Pivot Left
- 6. Trot to Log Drag, Drag log in a circle (Novice and Youth Classes- DO NOT Drag, Trot a circle.)
- 7. Trot to 1st Pole; Stop Side Pass Left
- 8. Walk to to 2nd Pole Side Pass Right
- 9. Walk to and over Bridge
- 10. Continue at walk; Work Gate Left Handed



Trot to center of arena, stop. Start pattern facing towards judge. 1. Beginning on the right lead complete 2 circles to the right, the first circle large and fast, and the second circle small and slow. Change leads at the center of the arena. 2. Complete 2 circles to the left, the first circle large and fast, and the second circle small and slow. Change leads at the center of the arena 3. Continue around end of arena without breaking gait or changing leads, run down center of the arena past the end marker, execute a square sliding stop. 4. Complete 3½ spins to the left. 5. Run down center of arena past end marker, execute a square sliding stop. 6. Complete 3½ spins to the right. 7. Run down center of arena past center marker, execute a square sliding stop. Back at least 10 feet. Hesitate to complete pattern.



- 6. Stop, I I/2 turn right
- 7. Walk
- 8. Trot

5.

- 9. Extended trot
- 10. Lope left lead
- II. Stop and back
- 12. Side pass right

Note: The drawn description of this pattern is only intended for the general depiction of the pattern. Exhibitors should utilize the arena space to best exhibit their horses.